Gash





PRESSURE REGULATING AND BACK PRESSURE VALVES OVERVIEW



CASH VALVE

PRESSURE REGULATING AND BACK PRESSURE VALVES OVERVIEW

Contents

Pressure Regulating Valves	
A-31, A31S, A-360, A-361, A-365	3
B, B-95	
BBC	
E-55	
G-60, LS	
Cryogenic Valves and Controls	
A Word About Cryogenics	8
Back Pressure Valves	
DR-A, FR, FR-6, FR-10, FRM, FRM-2	9
K-5, K-5C, K-10, K-15	10
KP, MC, NSW, CP, CP2	
Temperature Regulating Valves	
TA	12
Vacuum Valves	
A Word About Vacuum Measurement	13
A-31VR	13
D-51, D-52, FRM-V	
Miscellaneous Control Valves	
D-53	15





Global Performance

Cash Valve is a leading manufacturer of Pressure Regulating and Back Pressure Valves offering products for Steam, Air/Gas, Liquid, and Cryogenic applications.

Our products range in size from 1/8" to 2" for threaded NPTF* connections and up through 6 inches for flanged configurations.

Cash Valve offers a wide selection of pressure reductions with initial inlets of 720 psi and reductions from 1 to 400 psi. Temperatures range between cryogenic up through 800°F.

Materials of construction are offered with Iron, Brass, Bronze, Carbon and Stainless Steel depending on your application and diaphragms of various elastomers and metal configurations.

^{*} NPTF, also referred to as "Dryseal" thread, is designed to provide a more leak-free seal without the use of Teflon tape or other sealant compound. NPTF are interchangeable with NPT and are standard on all Cash Valve products.

Small Pressure Regulating Valves For Water, Air, Light Oil

Model: A-31 and A-31S

Features: Reduces high pressure to lower outlet pressure within close

limits. Good for inlet pressures up to 300 psi. Maximum

temperature 180°F [82°C].

Drinking fountains, bubblers, water coolers, humidifiers, Applications:

beverage dispensers, spray paint rigs, air tools, etc. For water,

air, light oil.

Sizes: 1/8", 1/4", 3/8"

Options: Forged brass body. Reduced pressure ranges from 2 to 180 psi.

> Available with composition seat, BUNA-N, in two or three way valve bodies, side inlet and outlet, and side gauge connection (A-31S). Fillister or hex head adjusting screw standard; also available with wing lock nut or T-handle. Can be furnished with

balanced Piston design.

Request data sheet: CAVMC-0508.

Pressure Regulating Valve For Mobile Homes

Model: **A-31HC**

Features: This modified regulator is specially designed for mobile homes

and recreational trailer installations where space limitations are

important and relatively low capacity is required.

Mobile homes and recreational trailers. Applications:

Sizes: 3/8" only

Options: Standard brass hose connections and washers for connections to

> trailer and to water supply. Standard reduced pressure setting is 45 psi; for maximum temperature of 180°F [82°C]. See Type A-31

for further details.

Request data sheet: CAVMC-0508.

Small Commercial Pressure Regulating Valves

Model: A-360, A-361, A-365

Features: Recommended for regulating the flow of air, oils, gases and all

non-corrosive fluids. Not for use on steam.

Sizes: 1/4", 3/8", 1/2" (A-365 1/4" and 3/8" only)

Features: The A-360 and A-361 incorporate an aspirating action to give

exceptionally good regulation at high flow rates. Maximum initial

pressure, 400 psi. Maximum delivery pressure, 175 psi.

Maximum temperature, 180°F [82°C].

Type A-360 has one inlet and one outlet; furnished with forged

brass body.

Type A-361 is designed for 3-way or 4-way use. One inlet, three

outlets. Gauge tappings 1/4" NPTF; cast bronze body.

Type A-365 is a special modification of the A-360 for pressures up to 1,100 psi inlet, to 250 psi outlet. Sizes 1/4" and 3/8" only.

Options: Can be furnished with T-handle adjusting screw or handwheel,

or tamper-proof seal cap.

Request data sheet: CAVMC-0508.









Pressure Regulating Valve

Model:

Features: Automatically maintains, within close limits, the desired reduced

pressure in the service line. Threaded connections.

Iron body valves are for initial pressures up to 200 psi on water, air, oil, or other liquids and gases, and for initial pressures up to 150 psi on steam. Maximum delivery pressure in all cases is 125 psi. Bronze body valves are for initial pressures up to 400 psi on water, air, oil, etc. and for pressures up to 250 psi on steam. Maximum delivery pressure 150 psi. Teflon® Seat available for

temperatures to 350° maximum on steam.

Applications: Water, air, light oil: spray equipment, dishwashers, air tanks,

food, chemical and industrial process lines.

Steam: unit heater, pressing irons, steam cookers, degreasers,

sterilizers, vulcanizers.

Sizes: 1/4", 3/8", 1/2", 3/4", 1", 11/4", 11/2", 2" on NPTF or BSPP Threads

Options: Self-contained, easily cleaned strainer; large area diaphragm,

renewable and readily accessible working parts; self-cleaning seat. Available with T-handle or handwheel. Can be modified to be used as a cryogenic control valve for liquid or gas service. See CAVMC-0514. Can be furnished with tapped spring chamber for

differential and dome loaded applications.

Request data sheet: CAVMC-0509.

Pressure Regulating Valve

Model: B-95

Features: Automatically maintains, within close limits, the desired reduced

pressure in the service line. Threaded connections.

Investment cast carbon steel and stainless steel bodies, chambers and bottom plug, with stainless steel trim and

a choice of Teflon® or BUNA-N-seating.

Initial pressure up to 720 psig, reduced pressures up to 400 psig and the operating temperature range is -320°F to +450°F depending on the trim options.

Applications: Suitable for almost any service. Water, air, light oil, steam:

suitable for chemical, food, pulp & paper industry, utility lines, and specialist OEM applications. Cryogenic: suitable for liquid or gas phase in the pressure build circuit of cryogenic storage

tanks.

Sizes: 1/2", 3/4", 1" in NPTF or BSPP Threads.

Options: Self contained, easily cleaned strainer, large area diaphragm,

renewable and readily accessible working parts; self cleaning seat; stainless laminated diaphragms and can be furnished for differential and dome loaded use with a tapped spring chamber

and a sealed closing cap over the adjusting screw.

Request data sheet: CAVMC-0509.



Pressure Regulating Valve For Heavy Oil

Model: **BBC**

Features: Direct acting, single seat, spring loaded diaphragm. Maintains

lower pressure within reasonably close limits.

Iron or bronze bodies, threaded connections, Monel® or BUNA-N diaphragm. Stainless steel piston and seat, both of which are renewable. Standard valve equipped with square head adjusting screw. Maximum initial pressure in iron, 200 psi; maximum reduced pressure, 125 psi. In bronze, maximum initial pressure,

400 psi; maximum reduced pressure, 200 psi.

Applications: Intended for Heavy Oil Service (Bunker

C and other grades), dirty liquids, high viscosity fluids.

Sizes: 3/8", 1/2", 3/4", 1", 11/4", 11/2"

Options: T-handle or handwheel also available.

Request data sheet: CAVMC-0509.



High Capacity Pressure Regulating Valve

Model: E-55

Features: Aspirated design for close pressure control. Handles high and

> variable flow rates well beyond the limitations of ordinary regulators. Bronze body with stainless steel body seat. Brass built in strainer is easily removed for cleaning. Maximum initial pressure, 400 psi. Delivery pressure: maximum 300 psi; minimum 25 psi. Maximum temperature 180°F [82°C].

All types of water systems; various pneumatic, cryogenic and Applications:

hydraulic systems, etc.

Sizes: 1/2", 3/4", 1", 11/4", 11/2", 2" in NPTF and BSPT threads.

Options: Can be modified to be used as a cryogenic control valve for liquid

or gas service. See CAVMC-0514.

Request data sheet: CAVMC-0510.



Pilot Operated Relief Valve



Pilot Operated Pressure Reducing Valve

Model: G-4

Features: Self actuated pilot operated pressure reducing valve providing

very high capacity with less <1 psi fall-off. It is very compact in design, offers positive shut off and is available in iron, bronze, cast and stainless steel for pressures up to 600 psi inlet, between 1 and 300 psi outlet and temperatures up to 800°F. Stainless steel seats are used for steam and where a tighter shut off is required for air and gases BUNA-N and TFE® seats

are used. Also may be modified for oxygen gas service.

Steam heating lines, dryers, ovens, sterilizers, oil heaters, steam Applications:

jacketed equipment etc. and any other steam, air

and gaseous application.

1/2", 3/4", 1", 11/4", 11/2", 2" threaded Sizes:

21/2", 3", 4", 5", 6" CL125 flange

1/2", 3/4", 1", 11/4", 11/2", 2", 21/2", 3", 4", 5", 6" CL150 and CL300

flanges

Minimum Pressure Differential

The pressure differential is the difference between the inlet pressure and outlet (reduced) pressure. The minimum allowable pressure differential varies depending upon both the inlet pressure and the size of the valves

Valve Size	Inlet Pressure Range (psig)	Minimum Pressure Differential (psig)
1/2" - 2"	10-50 50-120 120 plus	5 10 15
21/2" - 4"	10-50 50 plus	10 15
5" - 6"	Refer to sales office	Refer to sales office

Pressure Temperature Ratings									
Mate	rial	End Connection	Pressure (psig)						
Description	ASTM Spec.	ANSI Class	0 to	250F	300F	400F	450F	500F	750F
			150F						
Cast Iron	A126 Class B	CL125 (Iron)	200	175	160	135	125	_	_
Bronze	B62 Alloy 836	CL150 (Bronze)	225	195	180	150	_	_	_
		CL300 (Bronze)	500	425	390	300	_	_	_
		CL250 (Bronze Threaded)	400	365	300	250	_	_	_
Carbon and Stainless Steel	A216 GR WCB A351 CF* (304)	CL150 (Steel)	285	245	230	195	185	170	*
		CL300 (Steel)	740	660	655	630	615	590	500
		CL250 (Steel Threaded)	600	530	525	500	490	470	460

^{* 570}F for 150 psig

High Capacity Pressure Regulating Valve

Model: G-60

Features: Self-contained, self actuated, threaded connections. Produces

> exceptional control with high capacity. Its design offers a wide range of adjustment and exceptional sensitivity of control.

Applications: Dryers, steam atomizing oil burners, plastic molding, cookers,

degreasers, sterilizers. Also, liquid or gas cryogenic service.

Sizes: 1/4", 3/8", 1/2", 3/4", 1", 11/4", 11/2"

Options: Can be furnished with internal trim suitable for regulating

steam, air, water, oils, gases, chemicals, and other fluids. A slightly modified G-60 is offered as a constant differential control valve or dome loaded valve. Available in Iron, Bronze, Carbon Steel or Stainless Steel. Can be modified to be used

as a cryogenic control valve for liquid or gas service. See

CAVMC-0514.

Request data sheet: CAVMC-0511

Pressure and Temperature Ratings							
	Maximum						
	Inlet	Temperature					
Body	Pressure	°F [°C]					
Iron	400	180° [82°]					
	250	410° [210°]					
Bronze	400	180° [82°]					
	300	500° [260°]					
Carbon Steel or St. Steel	450	750° [399°]					
	720	180° [82°]					

High Pressure Regulating Valve

Model:

Features: Single seated, spring loaded, direct acting diaphragm type

> regulator. Maintains reduced pressure within reasonably close limits regardless of inlet fluctuations. Maximum initial pressure up to 2,400 psi. Delivery pressure: maximum, 500 psi;

minimum, 40 psi.

Bronze body, spring chamber and bottom plug; stainless steel piston/piston assemblies, cylinders, seat ring and strainer screens; BUNA-N diaphragm and O-rings. Self-renewable seat ring may be flipped over and reinstalled rather than replaced.

Applications: Designed for use on air, water, light oil, oxygen, carbon dioxide

and other gases and fluids.

Sizes: 3/8", 1/2", 3/4"

Options: Up to 750 psi maximum delivery pressure with internal

> modification. Three versions of the valve are as follows: LS-1 is furnished with a metal seat piston and cylinder particularly designed for high or low temperature and high

pressure drop applications.

LS-2 is furnished with a Teflon® seat and balanced piston design for applications requiring higher capacities and/or tight shut-off. The balanced design assures close control regardless

of inlet pressure fluctuations.

LS-3 is furnished with a modified cylinder and no strainer screen for

applications involving heavy or high viscosity fluids.

LS-4 is furnished with construction for cryogenic service on

liquid or gas.

Request data sheet: CAVMC-0513.









C-776 Safety Relief Valve





A.S.M.E. LISTED



PBE-1 Valve



Combination Pressure Builder/Economizer Valves

Cryogenic Valves and Controls



Cryogenics - the science of materials at extremely low temperatures - has become more and more important to industry. One important aspect of this field is the liquification of normally gaseous elements, including the following, which are widely used throughout industry:

Oxygen - Used extensively in BOF furnaces in the steel industry, for metal cutting, as a rocket fuel and in medicine.

Acetylene -Widely used in welding.

Nitrogen - Used in refrigeration systems, for metal degassing, in aerosol packaging and in cryogenic surgery.

Hydrogen - Used as a rocket propellant and in the production of several metals.

Argon - Widely used in incandescent lamps and fluorescent tubes.

Helium - Used for arc welding, in the manufacture of electron tubes and in cryogenic research.

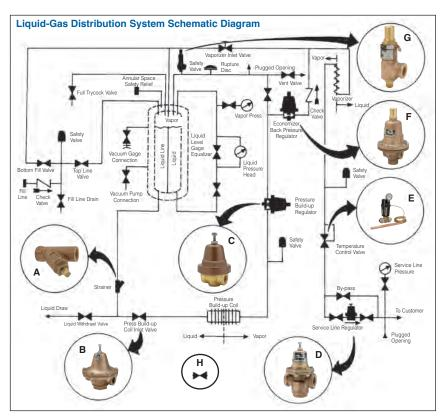
Carbon Dioxide - Used in refrigeration, to make aerosol tanks and in fire fighting.

Other cryogenic fluids include liquefied natural gas, fluorine, krypton, neon, methane and ethane.

Cash Valve has an extensive line of cryogenic valves and controls. Includes pressure reducing valves, pressure build-up regulators, back pressure valves, economizer valves, combination valves, low temperature cut-off valves, safety relief valves, shut-off valves, final line regulators, strainers and high purity valves. Full specifications of construction, dimensions and available pressure ranges are contained in separate Data Sheets.

Request data sheet: CAVMC-0514 and CAVMC-0515.

Contact Factory For Additional Information on Shutoff and Combination Valves.



- A. Cash Valve Type SY-70C B. Cash Valve Type B
- C. Cash Valve Type A-32
- D. Cash Valve Type E-55 E. Cash Valve Type LTC F. Cash Valve Type FR
- G. Cash Valve Type C-776 H. Cash Valve Shut-off Valves (Contact your sales representative for availability)

Back Pressure Valves

Low Pressure Back Pressure Valve

Model: DR-A

Features: Controls up to 25 psi. Automatically maintains desired pressure in a

> line or system by discharging excess pressure to the atmosphere or to a lower pressure system. All bronze, neoprene-nylon diaphragm, composition disc, sensitive adjusting spring. On installation, a "T" is placed in the inlet line and a sensing connection is run from it to the

top of the valve.

Applications: For service on air, water, oil and other non-corrosive liquids and

gases.

Sizes: 1/2", 3/4", 1", 11/4"

Options: Can be furnished to control down to 1 psi on the inlet.

Back Pressure Valves

Model: FR. FR-6. FR-10

Features: Protects against periodic high pressures; maintains a desired inlet

> pressure by relieving to a lower variable pressure, or to atmosphere. Relieves dependably at adjusted pressures; shuts tight after relieving. Features unique "Floating Ring" seating arrangement that produces perfect seat contact. The FR valves afford unusually close regulation, repeatability of opening pressure and close reseating pressures. The FR-10 is for more economical, lower pressure applications – maximum pressure setting 250 psi. (Provided with iron body and spring housing only). Type FR is available in iron, bronze, steel or stainless steel body; threaded connections; monel, stainless steel or BUNA-N diaphragm. Pressure settings from 0 to 400 psi. The FR-6 is available for 200 to

600 psi.

Applications: Centrifugal, regenerative turbine, reciprocating or rotary pump

bypass valve. Protects pump systems from over pressure.

1/2", 3/4", 1", 11/4", 11/2", 2" Sizes:

Options: Can be used with two side inlets, bottom outlet, or angle type with

side inlet, bottom outlet. And can be furnished for differential and

dome loaded applications.

Request data sheet: CAVMC-0516.

Compact Back Pressure Valves

Model: FRM. FRM-2

Features: Automatically maintains a constant inlet or back pressure.

Functions as a pressure limiting regulator, not as a safety device.

Bronze body, stainless steel seat ring and disc.

For service on liquids, air and gases not corrosive to brass. Applications:

> Recommended for bypass regulation on fuel oil systems, compressor governor pilot control, and many small to medium pumping system bypass jobs. Ideally suited for many applications in

the cryogenic field.

Sizes: 1/8", 1/4", 3/8" FRM

1/4", 3/8", 1/2" FRM-2

Options: Furnished with either neoprene diaphragm (max. temp. 180°F

> [82°C]) or metal diaphragms (max. temp. 500°F [255°C]), in three body styles: side inlet, side outlet; side inlet, bottom outlet; and two side inlets, one bottom outlet. Available with stainless steel wetted parts. FRM maximum control pressure of 175 psi, FRM-2 maximum control pressure of 250 psi (may be modified for higher pressures to

Request data sheet: CAVMC-0516.









Back Pressure Valves





Model: K-5, K-5C

Features: High-capacity valves. For flow up to 200 gallons per minute in

> the larger sizes. Bronze body and trim, threaded connections, bottom and side female connections, brass spring chamber, stainless steel adjusting spring, high temperature gaskets. K-5 has a metal seat. K-5C has a soft seat for tight shut-off. Relief

pressures range from 5 to 150 psi.

Applications: Suitable for pump systems of all kinds.

Applicable on water, other fluids and especially oils of all

grades.

1", 11/4", 11/2", 2" Sizes:

Request data sheet: CAVMC-0517.

Piston Type Back Pressure Valve

K-10 Model:

Features: Bronze angle body, stainless steel trim, threaded connections,

> single metal-to-metal seat only, bottom female inlet, side female outlet. Relief pressure ranges from 15 to 600 psi.

Maximum temperature is 450°F [232°C].

Applications: For water, other liquids, and light fuel oils. Not for steam.

> Designed to limit a specific pump discharge pressure on machine tool hydraulic systems, oil burning equipment, rams,

presses, lifts, etc.

Sizes: 1/4", 3/8", 1/2", 3/4", 1", 11/4"

Request data sheet: CAVMC-0517

High Pressure, Angle By-pass Valve

Model: K-15

Features: Angle type by-pass valve handles high pressure up to 1500 psi in

brass body. Threaded connections. Maximum temperature 450°F

[232°C].

Applications: Suited for by-pass applications on high pressure pumps or any

> system requiring automatic regulation of pump discharge pressure. Many applications in the chemical and process field

(waste treatment-desalination) and car washes.

Sizes: 1/4", 3/8", 1/2", 3/4"

Employs a replaceable stainless steel seat and piston for longer Options:

valve life at minimal cost. Does not have to be removed from the

line for servicing.

Request data sheet: CAVMC-0517.





Back Pressure Valves

Pilot Operated Back Pressure Valve

Model: KP

Features: Offers high-capacity, extremely accurate control. Main valve

> features brass construction, BUNA-N diaphragm and seat disc, stainless steel spring. Pilot is brass with stainless steel spring, seat disc and seat ring; bronze diaphragms for air service or neoprene diaphragms for water. Pressure setting 15 to 200 psi.

Applications: Suitable for various gases or water service.

Sizes: 1", 11/4", 11/2", 2"

Options: Available with modifications for high temperature (to 400°F

[204°C]), high pressure (to 400 psi).

Request data sheet: CAVMC-0518.

Small By-pass Valve

Model: MC

Features: Small, economical bypass valve for pressure control of a

> less-critical nature. Bronze body, stainless steel ball seat. Metal-to-metal seat - does not close off drip tight. Leak-proof cover cap and gasket. Male inlet, female side outlet. Pressure

ranges 10 to 250 psi.

Applications: For water, oil, and other fluids.

1/2", 3/4", 1" Sizes:

Adjustable Angle By-pass Valve

Model: **NSW**

Features: Bronze body, BUNA-N disc and stainless steel spring. One of

> three pressure springs is used, providing an adjustable range of 10 to 60 lbs., 0 to 125 lbs., or 20 to 200 lbs. Male inlet, female

outlet.

Applications: An inexpensive solution to installations requiring frequent

> changes in the set point. Designed for bypass and overpressure protection in pumping systems such as weed sprayers, etc. that

are non-corrosive to bronze.

Sizes: 1/2" only

Compressor Pilot Valve

Model: CP and CP2

Features: Bronze body, bronze trim, with stainless steel seat ring and disc.

Maximum Controlled pressure of 400 psig.

Types CP and CP-2 are used as pilot valves in Rotary Screw Applications:

> Compressors to control receiver pressure or compressor discharge pressure. The Pilot Valves provide a regulated output pressure that increases on a desired ratio to provide input pressure to the air intake valve. Benefits of the Types CP and CP-2 are savings in energy, quieter Compressor operation, and

reduced wear.

1/4" Sizes:











Temperature Regulating Valves



Temperature Regulating Valve

Model:

Features: Bronze body with union ends, direct or reverse acting, stainless

steel trim. Also available as a 3-way valve for diverting or mixing applications. Brass thermal systems standard. Stainless steel, Teflon® or PVC coated thermal system available as special option. Temperature ranges from -15°F [-25°C] to 415°F [252°C]. As temperature rises in the bulb, liquid in the bulb vaporizes and transmits power through the tubing to a bellows in the control valve. Heating or cooling fluid passing through the valve is thus modulated to maintain a desired temperature in the

process being controlled.

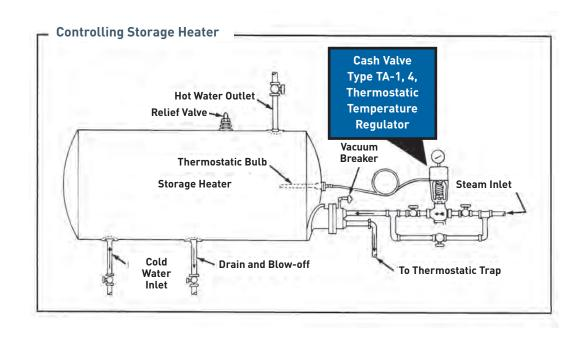
Applications: Designed for use in installations where a certain temperature

must be maintained in heating or cooling fluids.

Sizes: 1/2", 3/4", 1", 11/4", 11/2", 2" Different bulb sizes available. Options:

Request data sheet: CAVMC-0519.

Valve Model	Specifications
TA-1	Direct Acting, Single Seat, Indicating
TA-2	Reverse Acting, Single Seat, Indicating
TA-3	3-Way, Single Seat, Indicating
TA-4	Direct Acting, Double Seat, Indicating
TA-5	Reverse Acting, Double Seat, Indicating



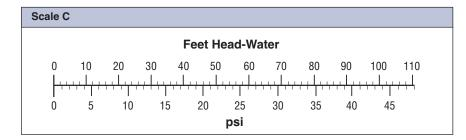
Vacuum Valves




Vacuum is simply pressure below atmospheric pressure, or in a sense a "negative pressure." It is measured in terms of inches of mercury (Abbreviated - Hq. as in 21" Hg), in terms of absolute pressure (psia) or in terms of inches of water column. Below are some simple conversion figures which at times may be useful.

Vacuum Conversion Figures								
Multiply:	Ву:	To Obtain:						
Pounds Per Square Inch	27.686	Inches of Water						
Pounds Per Square Inch	2.036	Inches of Mercury						
Inches of Water	0.07355	Inches of Mercury						
Inches of Mercury	13.596	Inches of Water						
Inches of Water	0.03613	Pounds Per Square Inch						
Inches of Mercury	0.4912	Pounds Per Square Inch						

Pressure Conversion Figures								
				s of Mercury t 0°C	Col	umns of W at 15°C	/ater	
psi	kg/cm ²	ATM.	inches	millimeters	inches	feet	meters	
1.00	0.07031	0.06804	2.036	51.71	27.70	2.309	0.7037	
14.22	1.00	0.9678	28.96	735.5	394.1	32.84	10.01	
14.70	1.033	1.00	29.92	760.0	407.1	33.93	10.34	
0.4912	0.03453	0.03342	1.00	25.40	13.61	1.134	0.3456	
0.01934	0.001360	0.001316	0.03937	1.00	0.5357	0.04464	0.01361	
0.03609	0.002538	0.002456	0.07349	1.367	1.00	0.08333	0.0254	
0.4331	0.03045	0.02947	0.8819	22.40	12.00	1.00	0.3048	
1.421	0.09901	0.09901	2.893	73.49	39.37	3.281	1.00	





To convert pounds per square inch gauge (psig) or pressure below atmosphere (vacuum, inches of mercury) to absolute pressure, read horizontally from A to B. Conversely, to convert absolute pressure to psig or inches of mercury, read from B to A.

Small Vacuum Regulating Valve

Model: **A-31VR**

Features: Furnished in forged brass, with neoprene seat and diaphragm.

Two adjustable ranges of 2" to 16" and 10" to 30" mercury vacuum. All connections are 1/4" IPS. Standard valve is plain brass. Closely controls low capacity vacuum systems. The vacuum source is connected to the bottom of the valve, one side connection is for a gauge, the other side connects to the system in which vacuum is to be controlled. The sensitive top screw automatically adjusts the vacuum source to maintain the

desired vacuum in the system.

Applications: Suitable for surgical equipment, lab or manufacturing

processes, and other applications requiring accurate and

sensitive vacuum regulation at low flows.

Sizes: 1/4" only

Cut Sheet on A-31VR provided for your reference.

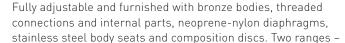


Vacuum Regulating or Breaker Valves





D-51. D-52



2" to 30" mercury.

Applications:

Designed for use where a predetermined vacuum is to be accurately maintained in a closed system (D-51 Vacuum Regulator) or by automatically admitting atmosphere when the vacuum level exceeds the valve setting (D-52 Vacuum Breaker).

1/2", 3/4", 1", 11/4", 11/2", 2" Sizes:

Cut Sheet provided for your reference.

Vacuum Breaker Valves

Model. FRM-V

Features: Features full adjustability by means of a top adjusting screw.

> The adjusting screw is turned clockwise for a higher setting and counterclockwise for a lower setting. Forged brass body, stainless steel valve seat and valve disc, stainless steel or rust-proofed steel pressure spring, and neoprene or phosphor bronze diaphragms. Adjustable spring range 2" to 30" mercury

Applications: A small sized vacuum breaker for controlling vacuum in a system

by admitting atmosphere when the vacuum level exceeds the

valve setting.

Sizes: 1/8", 1/4", 3/8"

Cut Sheet provided for your reference..

Miscellaneous Control Valve

Two Position Control Valve

Model: D-53

Features: All bronze, with renewable stainless steel valve seat of full port

> diameter, renewable composition seat disc, neoprene-nylon diaphragm. Rust-proof steel bolting. Full port diameter means full capacity and low pressure drop through the valve. For maximum hook-up flexibility, diaphragm pressure connection may be indexed to any of four positions: over inlet, over outlet, or either side. Maximum body pressure 250 psi; diaphragm

pressure 300 psi. Maximum temperature 180°F [82°C].

Applications: Cooling water control valve for water cooled air compressors, air

> compressor dump valve, explosive atmosphere valve, substitute for expensive electric solenoids. Available normally open or

normally closed.

Sizes: 1/2", 3/4", 1", 11/4", 11/2", 2" - threaded connections (top

connection 1/8" for 1/2" and 3/4" body sizes; all other sizes have

1/4" top connection).

Options: Numerous options for OEM applications.

Request data sheet: Write or Call For: CAVMC-0520.









5500 WAYZATA BLVD # 800, MINNEAPOLIS, MN 55416 WWW.PENTAIR.COM/VALVES CASH VALVE, 953 OLD U.S. HIGHWAY 70, BLACK MOUNTAIN, NC 28711, PHONE: 800-879-2042

All Pentair trademarks and logos are owned by Pentair, Inc. All other brand or product names are trademarks or registered marks of their respective owners.

Because we are continuously improving our products and services, Pentair reserves the right to change specifications without prior notice.

Pentair is an equal opportunity employer.

CAVMC-0507-US-1211 © 2012 Pentair, Ltd. All Rights Reserved

